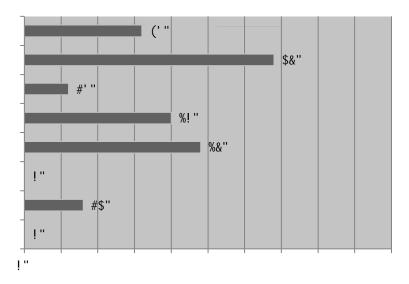


AGC Coronavirus Survey New York Results October

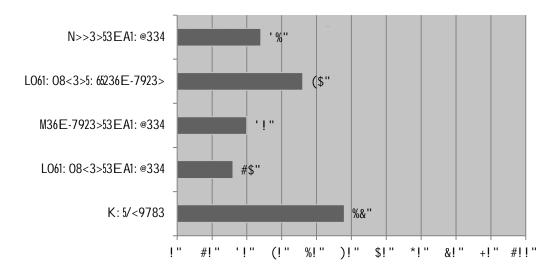
Total Responses: . Responses varied for some questions. Percentages are based on responses to each question and may not sum to 100 due to rounding.

! "#\$%&#' ()#*) %%&+,-'#&. /&%0&+*0+1#2+'#/%(3&*,#4&-2'5#(%#405%)/,0(+5#4)&#,(#,6(--(80+1#9: 2%; #2--#,62,#2//-'<=#>&5/(+5&5=#?@"#

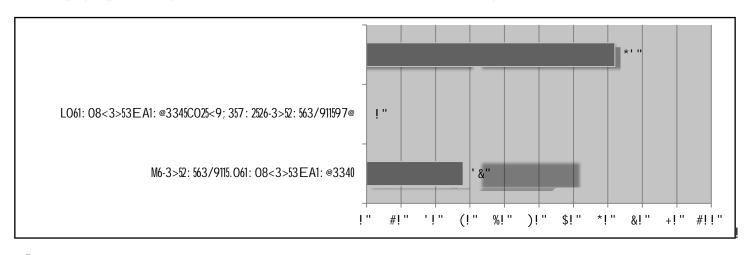


```
# ?"#A2B&#2+'#5) //-0&%5#+(,070&4#'()#(%#'()\#5) C*(+,\%2*,(\%5#,62,#,6&0\%4&-0B&\%&5#80--#C&#-2,&#(\%#*2+*&-&4D# >\&5/(+5&5=#?@"# #
```

#

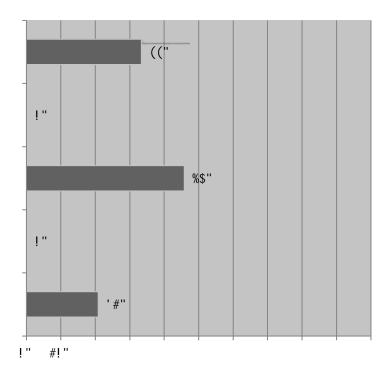


J"#K04#' ()#7)%-()16#&: /-('&&5#2+4#,6&+#%&*2--#2+'D#9: 2%; #2--#,62,#2//-'<#>&5/(+5&5=#?@"#



@" L-&25&-&*,#860*6#C&5,#4&5*%0C&5#' () %#70%: #9: 2%; #2--#,62,#2//-' <=#>&5/(+5&5=#NI"#

 $R"\#S 6\&+\#4 (\#' ()\#\&./\&^*,\#' ()\%\#70\%: \ \ G5\#B (-): \ \&\#(7\#C) 50+\&55\#80--\#\&,) \%+\#, (\#0,5\#+(\%: 2-\#\&B\&-\#\&-2,0B\&\#,(\#(+\&\#' \&2\%B\&-2))\%+\#, (\#0,5\#+(\%: 2-\#\&B\&-\#\&-2))\%+\#, (\#0,5\#+(\%: 2-\#\&B\&-\#\&-2))\%+\#, (\#0,5\#+(\%: 2-\#\&B\&-\#\&-2))\#, (\#0,5\#+(\%))\#,$



 $! T"\#A (8\#4 (\#\&./\&^*,\#')) \%\#70\%: \ \ G5\#6\&24^*() + ,\#, (\#^*62 + 1\&\#0 + \#, 6\&\#+\&. ,\#! ?\#: \ (+, 65D\#>\&5/(+5\&5=\#?@"\#1.54)) + ,\#, (\#^*62 + 1\&\#0 + \#, 6\&\#+\&. ,\#! ?\#: \ (+, 65D\#>\&5/(+5\&5=\#?@"\#1.54)) + ,\#, (\#^*62 + 1\&\#0 + \#, 6\&\#+\&. ,\#! ?\#: \ (+, 65D\#>\&5/(+5\&5=\#?@"\#1.54)) + ,\#, (\#^*62 + 1\&\#0 + \#, 6\&\#+\&. ,\#! ?\#: \ (+, 65D\#>\&5/(+5\&5=\#?@"\#1.54)) + ,\#, (\#^*62 + 1\&\#0 + \#, 6\&\#+\&. ,\#! ?\#: \ (+, 65D\#>\&5/(+5\&5=\#?@"\#1.54)) + ,\#, (\#^*62 + 1\&\#0 + \#, 6\&\#+\&. ,\#! ?\#: \ (+, 65D\#>\&5/(+5\&5=\#?@"\#1.54)) + ,\#, (\#^*62 + 1\&\#0 + \#, 6\&\#0 + \#$

#

