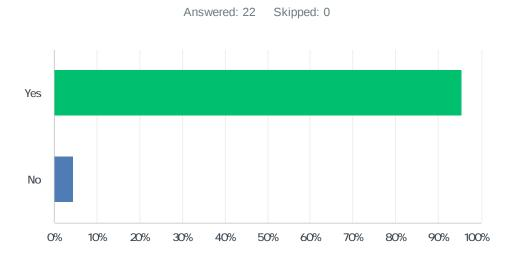
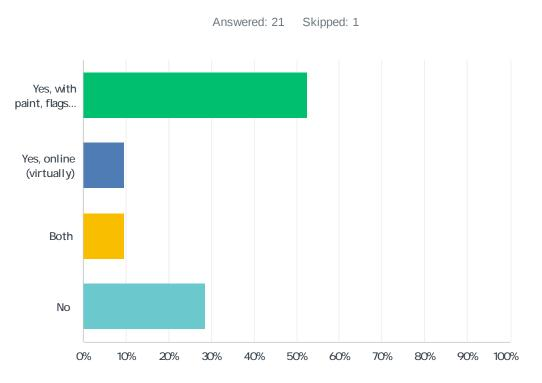
Q1 Are you familiar with the 811/call before you dig program/requirements in areas you work in?

Π



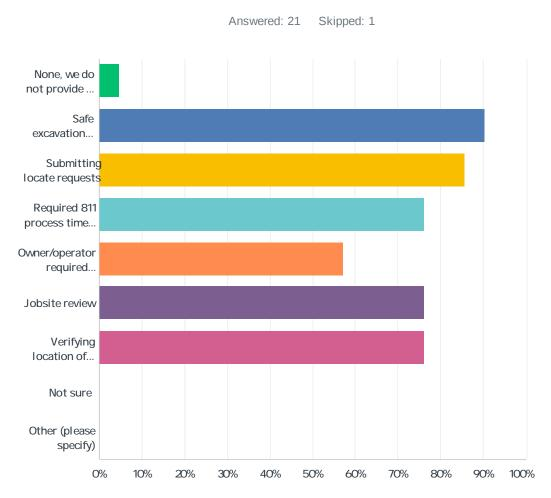
ANSWER CHOICES	RESPONSES	
Yes	95.45%	21
No	4.55%	1
TOTAL		22

Q3 Do you "white line" the area you would like located in advance of submitting a locate request?



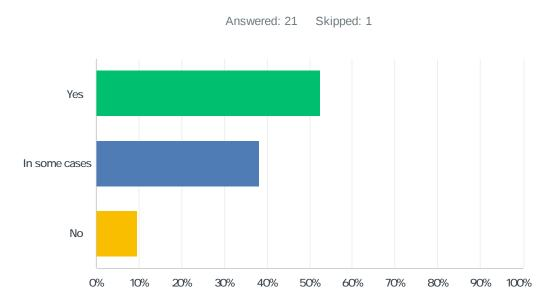
ANSWER CHOICES	RESPONSES	
Yes, with paint, flags, markers, etc. at the jobsite	52.38%	11
Yes, online (virtually)	9.52%	2
Both	9.52%	2
No	28.57%	6
TOTAL		21

Q4 What aspects of the 811 process/compliance does your employee training include? (mark all that apply):



ANSWER CHOICES	RESPONSES	
None, we do not provide 811 process/compliance training	4.76%	1
Safe excavation practices	90.48%	19
Submitting locate requests	85.71%	18
Required 811 process time frames	76.19%	16
Owner/operator required response to locate request	57.14%	12
Jobsite review	76.19%	16
Verifying location of marked facilities in conflict with excavation activities	76.19%	16
Not sure	0.00%	0
Other (please specify)	0.00%	0
Total Respondents: 21		

Q5 Are you familiar with the operations and members of the 811 centers in areas where you perform excavation activities?

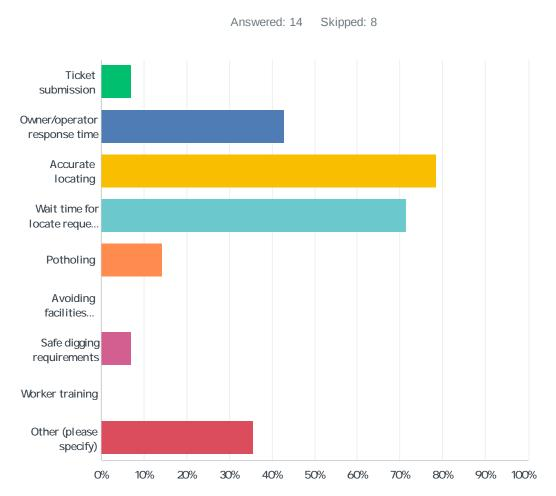


ANSWER CHOICES	RESPONSES	
Yes	52.38%	11
In some cases	38.10%	8
No	9.52%	2
TOTAL		21

Q6 Are there any weaknesses in the 811 proce ssteere

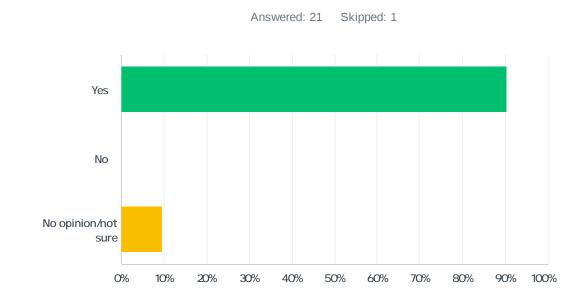
33.33%	7
66.67%	14

Q7 What do you find are the weakest elements of the 811 process? (please choose up to 3)



ANSWER CHOICES	RESPONSES	
Ticket submission	7.14%	1
Owner/operator response time	42.86%	6
Accurate locating	78.57%	11
Wait time for locate request to clear	71.43%	10
Potholing	14.29%	2
Avoiding facilities during excavation activities	0.00%	0
Safe digging requirements	7.14%	1
Worker training	0.00%	0
Other (please specify)	35.71%	5
Total Respondents: 14		

Q8 In some states 811 centers are governed by a board of directors that does not have excavator/construction industry representation; do you think excavators/the construction industry should have vested representation on those boards?



ANSWER CHOICES	RESPONSES
Yes	90.48% 19
No	0.00% 0
No opinion/not sure	9.52% 2
TOTAL	21

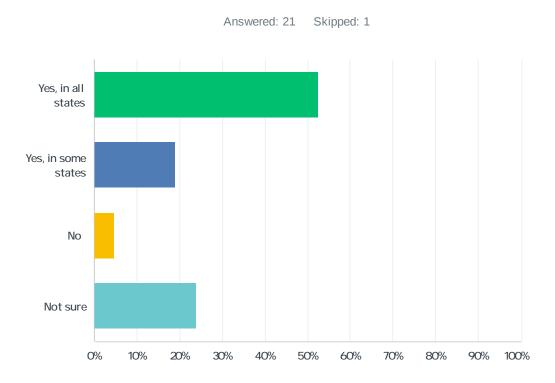
Q9 Do you find the following elements of the 811 process in areas you work in satisfactory?

Answered: 21 Skipped: 1

| 0 /

9.52% 2	85.71% 18		0.00%	21
 	85.71%	9.52%	0.00%	
 1	18	2	1.00 Д .	

Q10 Does the state(s) you work in have clear responsibilities spelled out in legislation or regulation for all stakeholders in the 811 process (i.e., facility owner/operators, excavators, locators, 811 centers)?

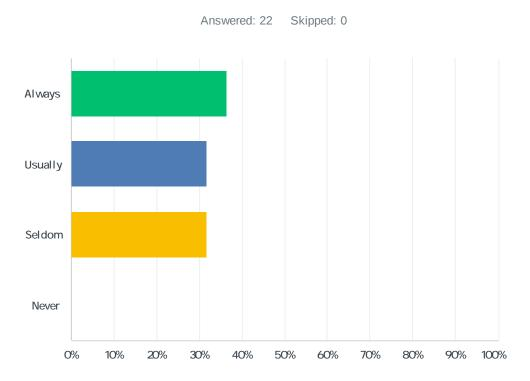


ANSWER CHOICES	RESPONSES
Yes,ca	52.38% 11
	19.05% 4
	4.76% 1
	23.81% 5
TOTAL	21

Q11 If universal participation in the 811 center is not required in an area you are working in, is there an accessible, clear and efficient way to

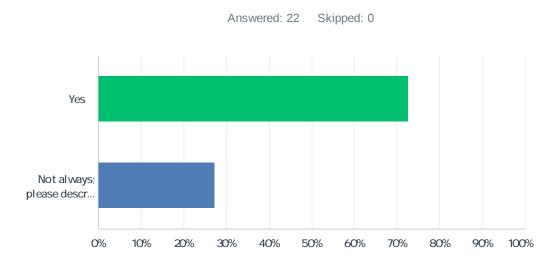
25.00%	5
55.00%	11
20.00%	4

Q12 When a damage/incident occurs, do you keep track of actual downtime and damage costs, i.e., idled equipment, damaged equipment, workers pay, etc.?



ANSWER CHOICES	RESPONSES
Always	36.36% 8
Usually	31.82% 7
Seldom	31.82% 7
Never	0.00% 0
TOTAL	22

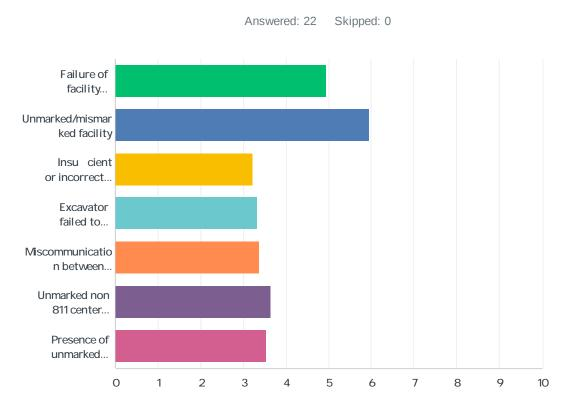
Q13 Do you document a job site and facility locate marks in photos, videos, drawings, etc. after all affected facility owner/operators have responded to your locate request, but in advance of commencing excavation activities?



ANSWER CHOICES	RESPONSES	
Yes	72.73%	16
Not always; please describe what keeps you from doing so:	27.27%	6
TOTAL		22

81.82%	18
13.64%	3
4.55%	1

Q15 Please rank below the root causes of most frequent damages/near misses that occur on your job sites. 1 being the most.

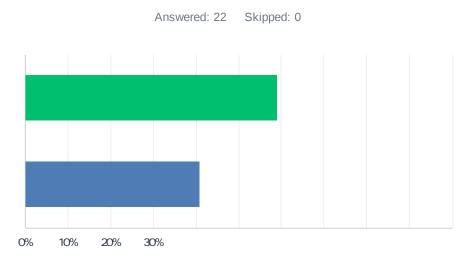


	1	2	3	4	5	6	7	TOTAL	SCORE
Failure of facility owner/operator to properly mark and identify facilities in required time	18.18% 4	36.36% 8	13.64% 3	9.09% 2	9.09% 2	4.55% 1	9.09% 2	22	4.95
Unmarked/mismarked facility	54.55% 12	22.73% 5	0.00% 0	9.09% 2	13.64% 3	0.00% 0	0.00% 0	22	5.95
Insufficient or incorrect information provided by excavator in locate request	0.00% 0	9.09% 2	27.27% 6	9.09% 2	18.18% 4	4.55% 1	31.82% 7	22	3.23
Excavator failed to implement safe required digging practices	9.09% 2	4.55% 1	9.09% 2	18.18% 4	18.18% 4	27.27% 6	13.64% 3	22	3.32
Miscommunication between excavator, 811 center, facility owner/operator	9.09% 2	4.55% 1	4.55% 1	27.27% 6	18.18% 4	22.73% 5	13.64% 3	22	3.36
Unmarked non 811 center member/private facility owner	4.55% 1	13.64% 3	18.18% 4	9.09% 2	22.73% 5	22.73% 5	9.09% 2	22	3.64
Presence of unmarked abandoned facilities	4.55% 1	9.09% 2	27.27% 6	18.18% 4	0.00% 0	18.18% 4	22.73% 5	22	3.55

Q166 666 (@) yob Bore breceived a claim or invoice fráa, Mobodoy 6 an imrédente

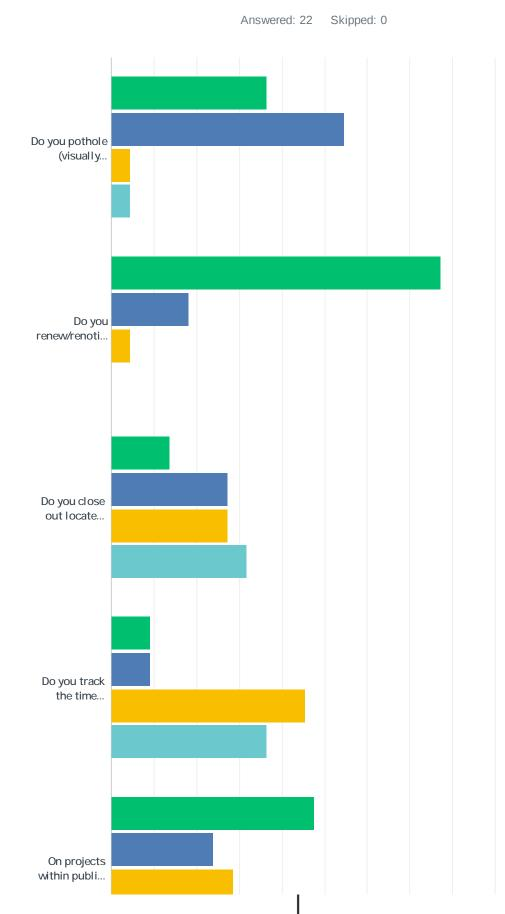
36.36%	8
63.64%	14

Q17 Are you familiar with the Common Ground Alliance safe digging practices?

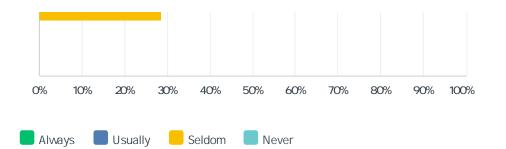


	59.09%	13
	40.91%	9
TOTAL		22

0 /



Q19 Please select the option that best describes the following practices



||

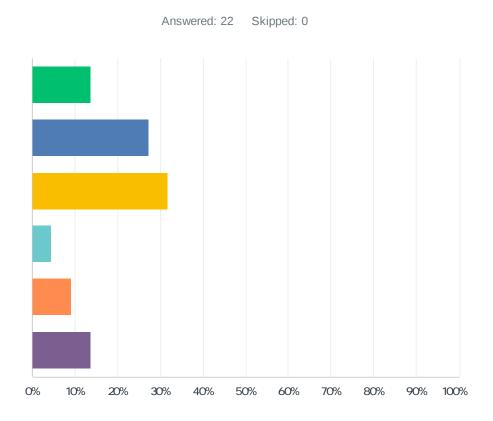
	ALWAYS	USUALLY	SELDOM	NEVER	TOTAL
Do you pothole (visually verify) the actual placement of all existing marked facilities in conflict with excavation activities before commencing excavating activities?	36.36% 8	54.55% 12	4.55% 1	4.55% 1	22
Do you renew/renotify/refresh locate requests when excavation activities extend beyond the legally set life of an active locate ticket?	77.27% 17	18.18% 4	4.55% 1	0.00% 0	22
Do you close out locate requests with the 811 center when a project/excavation activity ends?	13.64% 3	27.27% 6	27.27% 6	31.82% 7	22
Do you track the time expended and cost of complying with 811 requirements, e.g., white lining area to be located, staff and time spent calling-in or requesting locate request online and managing them, verifying facilities located in conflict with excavation and avoiding those facilities in conflict during excavation activities, etc.?	9.09% 2	9.09% 2	45.45% 10	36.36% 8	22
On projects within public rights-of-way that require facilities to be relocated before commencing construction activities: Do you experience delays due to utility owner/operator's failure to relocate facilities in a timely manner as required?	47.62% 10	23.81% 5	28.57% 6	0.00% 0	21

Q20 lûşwha

0.00%	0
0.00%	0
0.00%	0
0.00%	0
0.00%	0
100.00%	22
0.00%	0
0.00%	0
0.00%	0
0.00%	0

Q21

86.36%	19
9.09%	2
18.18%	4
18.18%	4
22.73%	5
27.27%	6
36.36%	8



Q22 How many workers does your company employee?

	13.64%	3
	27.27%	6
	31.82%	7
	4.55%	1
	9.09%	2
	13.64%	3
TOTAL		22